

EMVA 1288 Report Summary Cover Page

Package includes all associated EMVA Report Summaries valid for the following Phantom camera models

T3610, T2410

Refer to the report corresponding with your camera configuration:

- Monochrome models, Standard mode: PDF pages 2-3
- Monochrome models, Binned mode: PDF pages 4-5
- Color models, Standard mode: PDF pages 6-9

The monochrome reports included in this package also apply to T3610-UV and T2410-UV camera models.

Each report summary was generated by Vision Research in accordance with the EMVA 1288 3.1 standard.

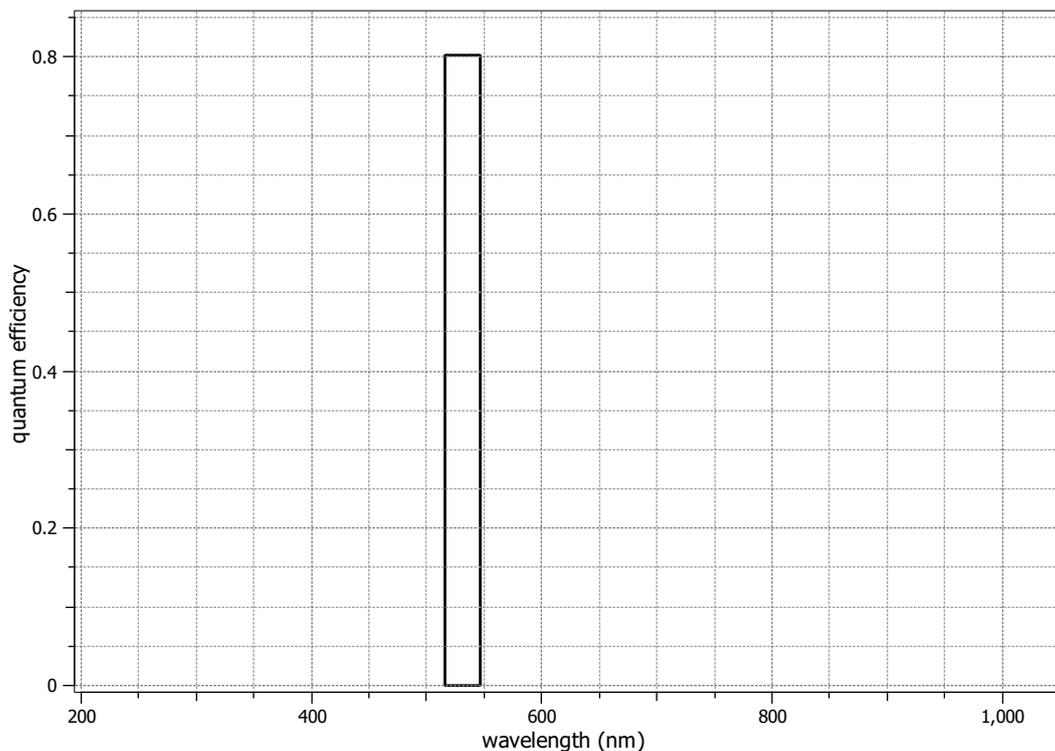
For more information on EMVA 1288 image measurements visit:
www.phantomhighspeed.com/emva

EMVA 1288 Data Sheet m0138

This datasheet describes the specification according to the standard 1288 release 3.1 for "Characterization and Presentation of Specification Data for Image Sensors and Cameras" issued on December 30, 2016 by the European Machine Vision Association (EMVA), published at www.standard1288.org and the *zenodo EMVA 1288 community* with proprietary extensions from AEON. The measurements were performed with the AEON ACC2b RGB-IR, Release 9, 30.07.2018, SN 0032(AMETEK).

Measurements were performed by Vision Research. Measurements are on raw sensor data.

Vendor	Vision Research	Type of data presented	Single
Model	Phantom T-3610	Operation point 1	
Serial number	446	Wavelength centroid	531.5 nm
Sensor diagonal	27.92 mm	Wavelength FWHM	31.2 nm
Lens category	F-Mount	Gain, black-level	1 / 0
Resolution	1280 × 800, 12 bit	Optional data measured	
Pixel size (h×v)	18.50 μm × 18.50 μm	None	
Sensor	Vision Research Proprietary		
Sensor type	CMOS		
Shutter type	Global		
Overlap cap.	Overlapping		
Max. frame rate	38043.0 Hz		
Interface type	Ethernet		

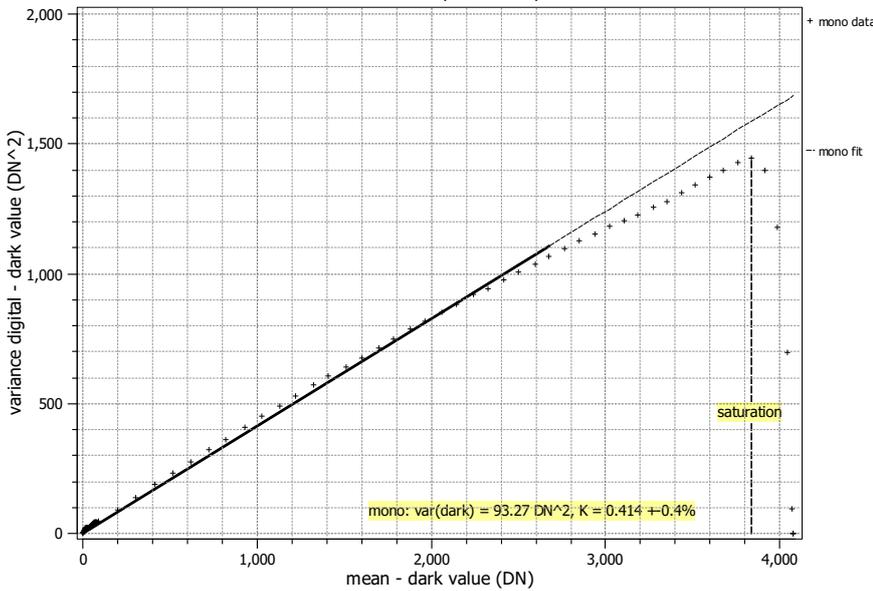


Summary Sheet for Operation Point 1 at a Wavelength of 532 nm

Type of data	Single	Gain, black-level	1 / 0
Exposure control	By irradiance	Environmental temperature	24.5°C
Exposure time	50.00 μ s	Camera body temperature	36.6°C
Frame rate	1000.0 Hz	Internal temperature(s)	—
Data transfer mode	Mono 12	Wavelength, centr., FWHM	532 nm, 31.2 nm

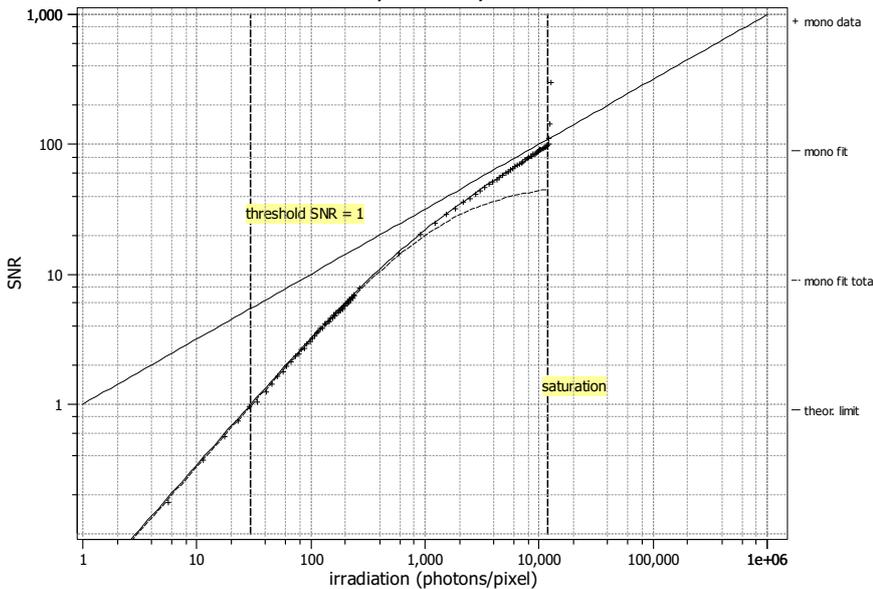
Photon Transfer

Photon transfer m0138, 532 nm, 16.01.2023



Signal-to-Noise Ratio

SNR m0138, 532 nm, 16.01.2023



Quantum efficiency

η 80.3%

Overall system gain

K 0.414 DN/e⁻

$1/K$ 2.418 e⁻/DN

Temporal dark noise

σ_d 23.34 e⁻

$\sigma_{y,\text{dark}}$ 9.66 DN

Signal-to-noise ratio

SNR_{max} 97

39.8 dB

6.6 bit

$1/\text{SNR}_{\text{max}}$ 1.03%

Absolute sensitivity threshold

$\mu_{p,\text{min}}$ 29.7 p

$\mu_{p,\text{min,area}}$ 0.09 p/ μm^2

$\mu_{e,\text{min}}$ 23.9 e⁻

$\mu_{e,\text{min,area}}$ 0.07 e⁻/ μm^2

Saturation capacity

$\mu_{p,\text{sat}}$ 11797 p

$\mu_{p,\text{sat,area}}$ 34 p/ μm^2

$\mu_{e,\text{sat}}$ 9469 e⁻

$\mu_{e,\text{sat,area}}$ 28 e⁻/ μm^2

Dynamic range

DR 397

52.0 dB

8.6 bit

Spatial nonuniformities

DSNU₁₂₈₈ 6.26 e⁻

2.59 DN

PRNU₁₂₈₈ 1.97%

Linearity error

LE_{min} -1.60%

LE_{max} 1.25%

Dark current

$\mu_{c,\text{mean}}$ 19296 ± 175 e⁻/s

7979.1 DN/s

$\mu_{c,\text{var}}$ 21033 ± 2425 e⁻/s

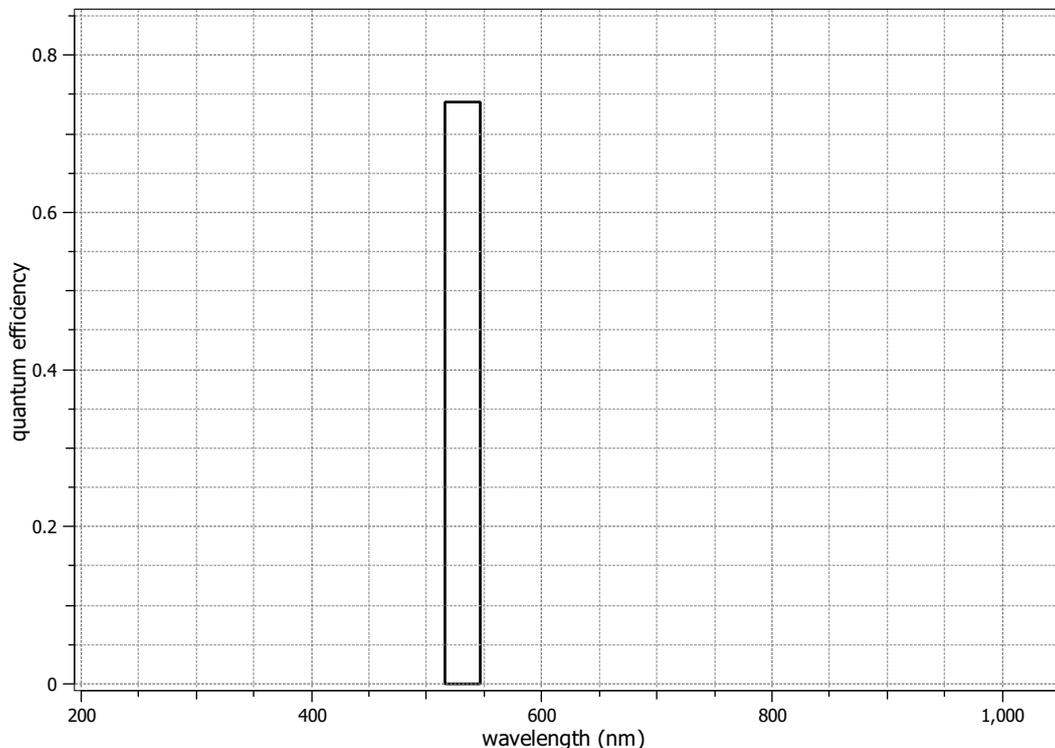
T_d — °C

EMVA 1288 Data Sheet m0139

This datasheet describes the specification according to the standard 1288 release 3.1 for "Characterization and Presentation of Specification Data for Image Sensors and Cameras" issued on December 30, 2016 by the European Machine Vision Association (EMVA), published at www.standard1288.org and the *zenodo EMVA 1288 community* with proprietary extensions from AEON. The measurements were performed with the AEON ACC2b RGB-IR, Release 9, 30.07.2018, SN 0032(AMETEK).

Measurements were performed by Vision Research. Measurements are on raw sensor data.

Vendor	Vision Research	Type of data presented	Single
Model	Phantom T-3610	Operation point 1	
Serial number	446	Wavelength centroid	531.5 nm
Sensor diagonal	27.62 mm	Wavelength FWHM	31.2 nm
Lens category	F-Mount	Gain, black-level	1 / 0
Resolution	640 × 384, 12 bit	Optional data measured	
Pixel size (h×v)	37.00 μm × 37.00 μm	None	
Sensor	Vision Research Proprietary		
Sensor type	CMOS		
Shutter type	Global		
Overlap cap.	Overlapping		
Max. frame rate	156716.0 Hz		
Interface type	Ethernet		

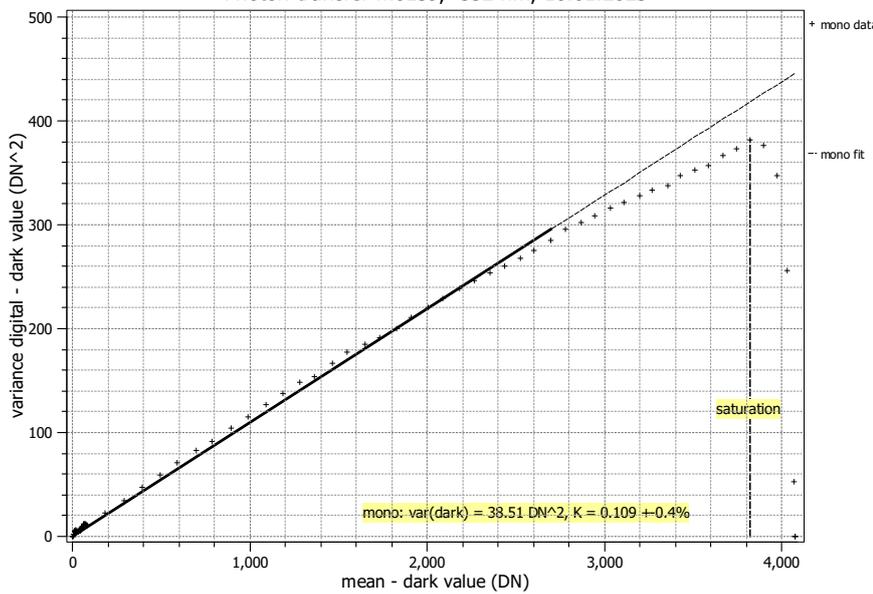


Summary Sheet for Operation Point 1 at a Wavelength of 532 nm

Type of data	Single	Gain, black-level	1 / 0
Exposure control	By irradiance	Environmental temperature	24.6°C
Exposure time	50.00 μs	Camera body temperature	36.6°C
Frame rate	1000.0 Hz	Internal temperature(s)	—
Data transfer mode	Mono 12 (Binning)	Wavelength, centr., FWHM	532 nm, 31.2 nm

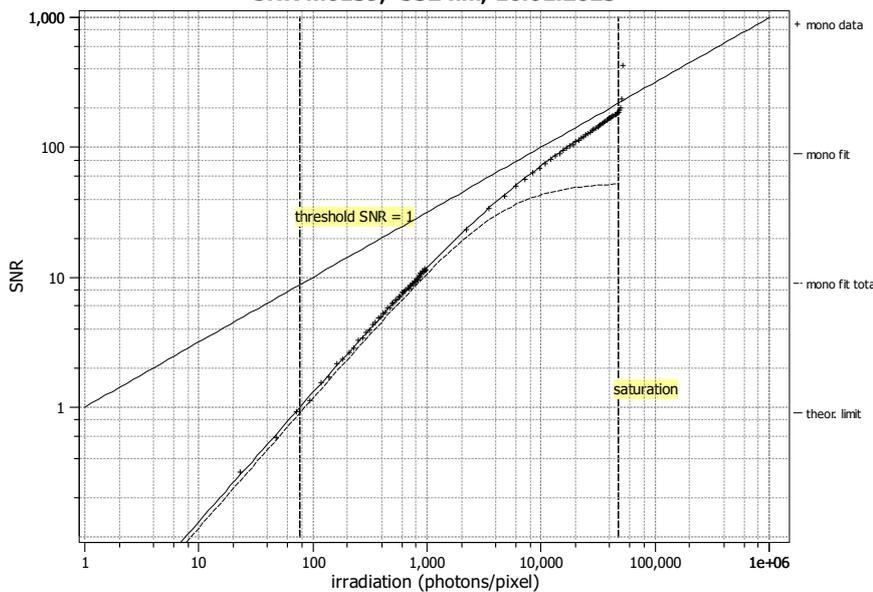
Photon Transfer

Photon transfer m0139, 532 nm, 16.01.2023



Signal-to-Noise Ratio

SNR m0139, 532 nm, 16.01.2023



Quantum efficiency

η 74.1%

Overall system gain

K 0.109 DN/e⁻

$1/K$ 9.135 e⁻/DN

Temporal dark noise

σ_d 56.63 e⁻

$\sigma_{y,\text{dark}}$ 6.21 DN

Signal-to-noise ratio

SNR_{max} 189

45.5 dB

7.6 bit

$1/\text{SNR}_{\text{max}}$ 0.53 %

Absolute sensitivity threshold

$\mu_{p,\text{min}}$ 77.2 p

$\mu_{p,\text{min,area}}$ 0.06 p/μm²

$\mu_{e,\text{min}}$ 57.2 e⁻

$\mu_{e,\text{min,area}}$ 0.04 e⁻/μm²

Saturation capacity

$\mu_{p,\text{sat}}$ 48049 p

$\mu_{p,\text{sat,area}}$ 35 p/μm²

$\mu_{e,\text{sat}}$ 35581 e⁻

$\mu_{e,\text{sat,area}}$ 26 e⁻/μm²

Dynamic range

DR 622

55.9 dB

9.3 bit

Spatial nonuniformities

DSNU₁₂₈₈ 27.16 e⁻

2.97 DN

PRNU₁₂₈₈ 1.83 %

Linearity error

LE_{min} -2.05%

LE_{max} 1.37%

Dark current

$\mu_{c,\text{mean}}$ 77023 ± 776 e⁻/s

8431.8 DN/s

$\mu_{c,\text{var}}$ 98251 ± 13607 e⁻/s

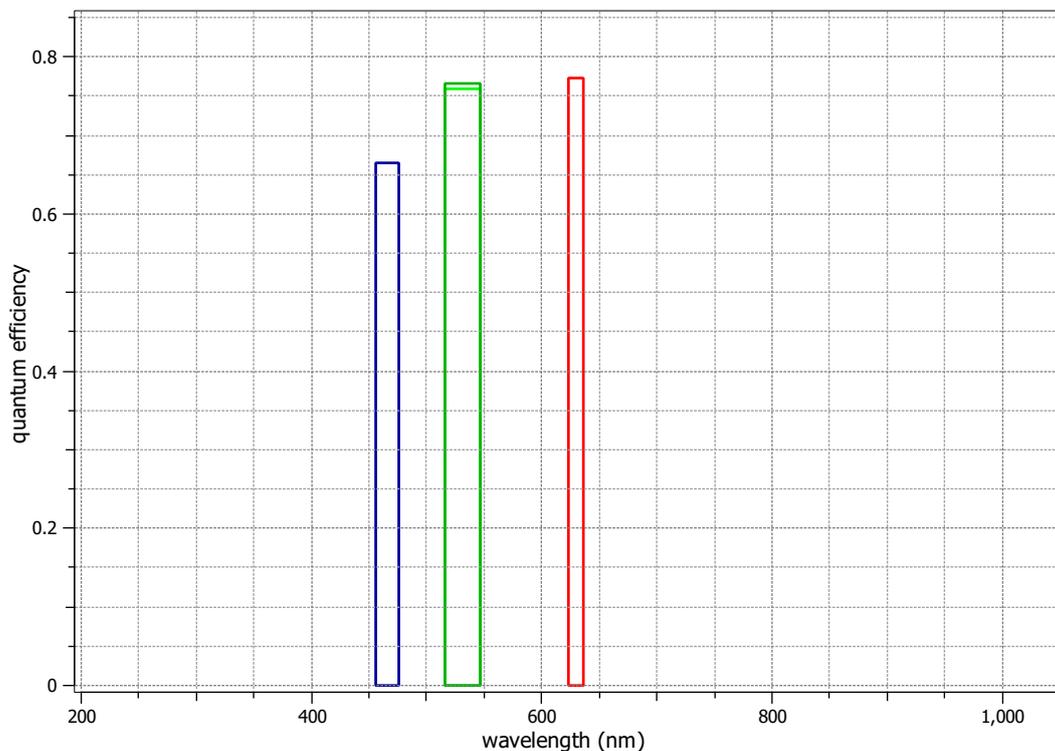
T_d — °C

EMVA 1288 Data Sheet m0191

This datasheet describes the specification according to the standard 1288 release 3.1 for "Characterization and Presentation of Specification Data for Image Sensors and Cameras" issued on December 30, 2016 by the European Machine Vision Association (EMVA), published at www.standard1288.org and the *zenodo EMVA 1288 community* with proprietary extensions from AEON. The measurements were performed with the AEON ACC2b RGB-IR, Release 9, 30.07.2018, SN 0032(AMETEK).

Measurements were performed by Vision Research. Measurements are on raw sensor data.

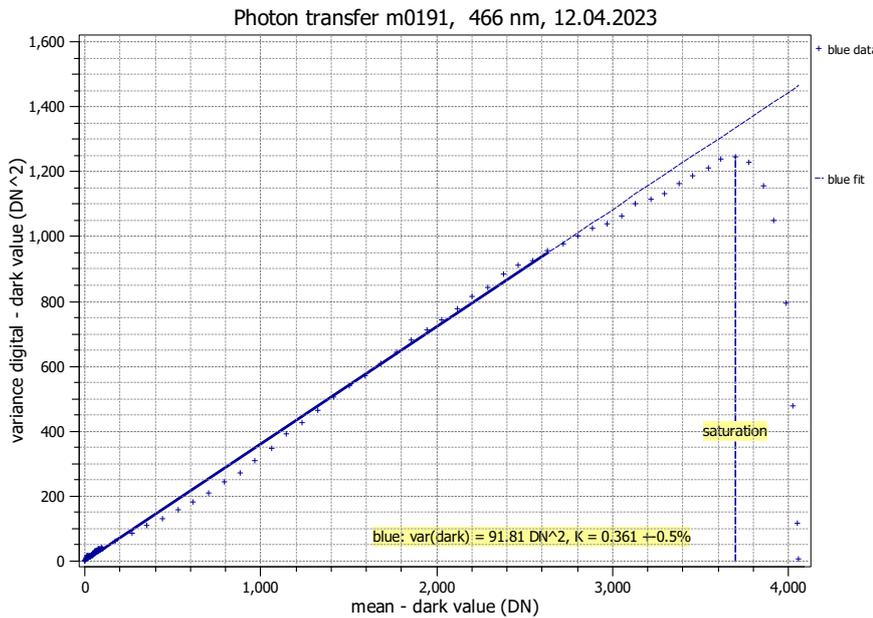
Vendor	Vision Research	Type of data presented	Single
Model	Phantom T-3610	Operation point 1	
Serial number	29120	Wavelength centroid	466.2 nm
Sensor diagonal	27.92 mm	Wavelength FWHM	20.3 nm
Lens category	F-Mount	Gain, black-level	1 / 0
Resolution	1280 × 800, 12 bit	Operation point 2	
Pixel size (h×v)	18.50 μm × 18.50 μm	Wavelength centroid	531.5 nm
Sensor	Vision Research Proprietary	Wavelength FWHM	31.2 nm
Sensor type	CMOS	Gain, black-level	1 / 0
Shutter type	Global	Operation point 3	
Overlap cap.	Overlapping	Wavelength centroid	629.4 nm
Max. frame rate	38043.0 Hz	Wavelength FWHM	13.3 nm
Interface type	Ethernet	Gain, black-level	1 / 0
		Optional data measured	
		None	



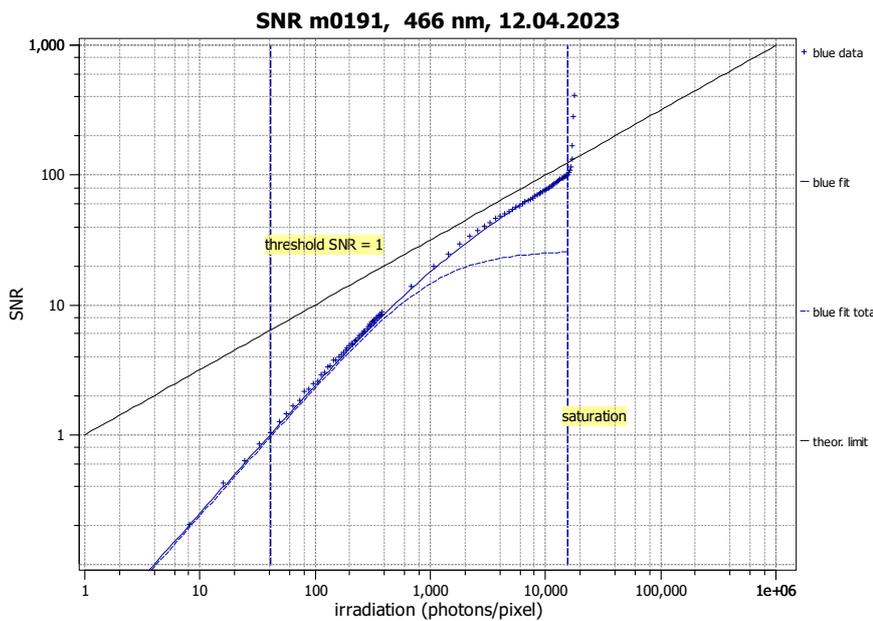
Summary Sheet for Operation Point 1 at a Wavelength of 466 nm

Type of data	Single	Gain, black-level	1 / 0
Exposure control	By irradiance	Environmental temperature	23.6°C
Exposure time	30.00 μs	Camera body temperature	33.6°C
Frame rate	1000.0 Hz	Internal temperature(s)	—
Data transfer mode	Color 12	Wavelength, centr., FWHM	466 nm, 20.3 nm

Photon Transfer



Signal-to-Noise Ratio



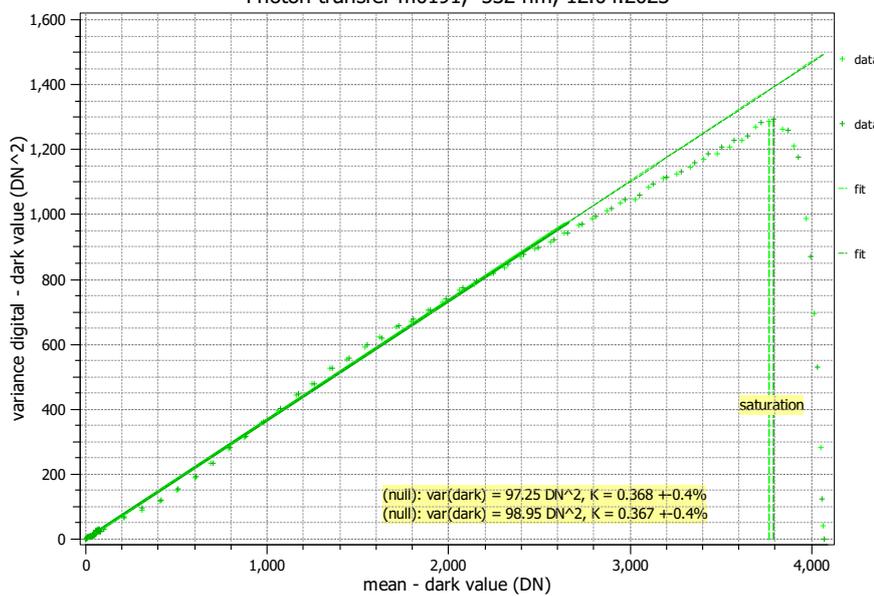
Quantum efficiency	
η	66.5%
Overall system gain	
K	0.361 DN/e ⁻
$1/K$	2.769 e ⁻ /DN
Temporal dark noise	
σ_d	26.52 e ⁻
$\sigma_{y.dark}$	9.58 DN
Signal-to-noise ratio	
SNR _{max}	101
	40.1 dB
	6.7 bit
$1/\text{SNR}_{max}$	0.99 %
Absolute sensitivity threshold	
$\mu_{p.min}$	40.7 p
$\mu_{p.min.area}$	0.12 p/μm ²
$\mu_{e.min}$	27.0 e ⁻
$\mu_{e.min.area}$	0.08 e ⁻ /μm ²
Saturation capacity	
$\mu_{p.sat}$	15496 p
$\mu_{p.sat.area}$	45 p/μm ²
$\mu_{e.sat}$	10300 e ⁻
$\mu_{e.sat.area}$	30 e ⁻ /μm ²
Dynamic range	
DR	381
	51.6 dB
	8.6 bit
Spatial nonuniformities	
DSNU ₁₂₈₈	8.19 e ⁻
	2.96 DN
PRNU ₁₂₈₈	3.79 %
Linearity error	
LE _{min}	-1.26%
LE _{max}	0.87%
Dark current	
$\mu_{c.mean}$	27804 ± 247 e ⁻ /s
	10042.5 DN/s
$\mu_{c.var}$	30392 ± 3238 e ⁻ /s
T_d	— °C

Summary Sheet for Operation Point 2 at a Wavelength of 532 nm

Type of data	Single	Gain, black-level	1 / 0
Exposure control	By irradiance	Environmental temperature	23.7°C
Exposure time	30.00 μ s	Camera body temperature	34.2°C
Frame rate	1000.0 Hz	Internal temperature(s)	—
Data transfer mode	Color 12	Wavelength, centr., FWHM	532 nm, 31.2 nm

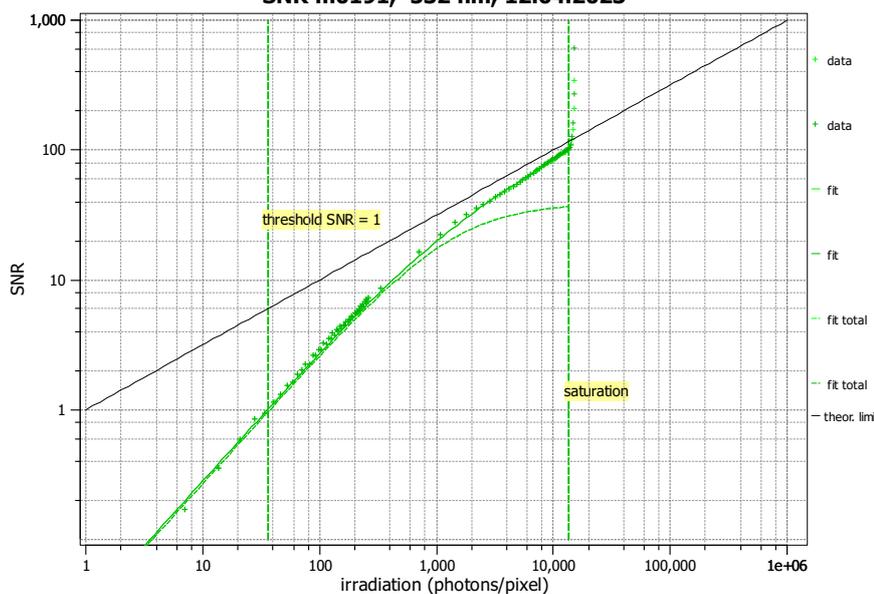
Photon Transfer

Photon transfer m0191, 532 nm, 12.04.2023



Signal-to-Noise Ratio

SNR m0191, 532 nm, 12.04.2023



Quantum efficiency

η 76.0%

Overall system gain

K 0.368 DN/ e^-

$1/K$ 2.720 e^- /DN

Temporal dark noise

σ_d 26.81 e^-

$\sigma_{y,\text{dark}}$ 9.86 DN

Signal-to-noise ratio

SNR_{max} 102

40.1 dB

6.7 bit

$1/SNR_{\text{max}}$ 0.98 %

Absolute sensitivity threshold

$\mu_{p,\text{min}}$ 36.0 p

$\mu_{p,\text{min,area}}$ 0.11 p/ μm^2

$\mu_{e,\text{min}}$ 27.3 e^-

$\mu_{e,\text{min,area}}$ 0.08 e^- / μm^2

Saturation capacity

$\mu_{p,\text{sat}}$ 13620 p

$\mu_{p,\text{sat,area}}$ 40 p/ μm^2

$\mu_{e,\text{sat}}$ 10344 e^-

$\mu_{e,\text{sat,area}}$ 30 e^- / μm^2

Dynamic range

DR 379

51.6 dB

8.6 bit

Spatial nonuniformities

$DSNU_{1288}$ 8.50 e^-

3.12 DN

$PRNU_{1288}$ 2.52 %

Linearity error

LE_{min} -2.05%

LE_{max} 2.29%

Dark current

$\mu_{c,\text{mean}}$ 27246 \pm 245 e^- /s

10018.7 DN/s

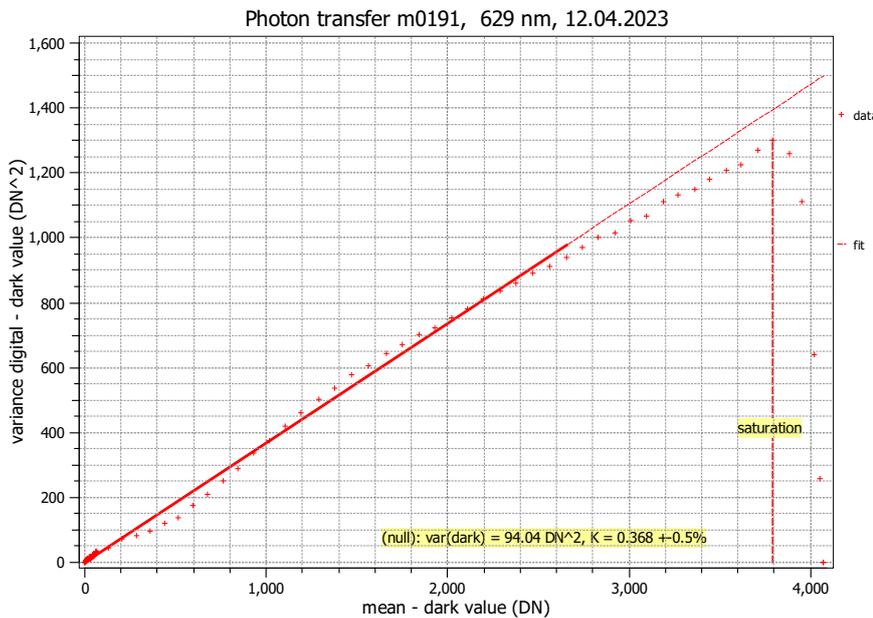
$\mu_{c,\text{var}}$ 27266 \pm 2534 e^- /s

T_d — °C

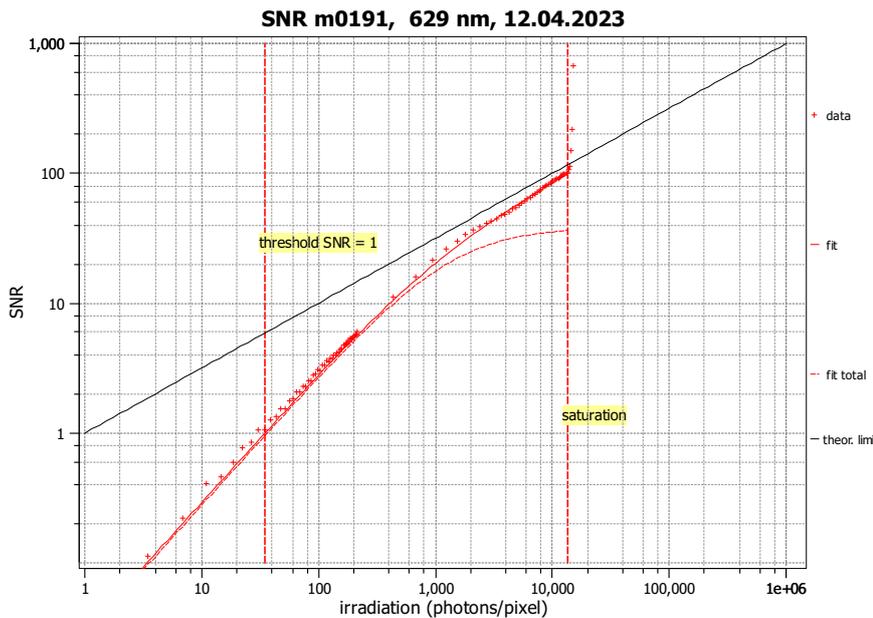
Summary Sheet for Operation Point 3 at a Wavelength of 629 nm

Type of data	Single	Gain, black-level	1 / 0
Exposure control	By irradiance	Environmental temperature	23.9°C
Exposure time	30.00 μ s	Camera body temperature	34.5°C
Frame rate	1000.0 Hz	Internal temperature(s)	—
Data transfer mode	Color 12	Wavelength, centr., FWHM	629 nm, 13.3 nm

Photon Transfer



Signal-to-Noise Ratio



Quantum efficiency	
η	77.3%
Overall system gain	
K	0.368 DN/e ⁻
$1/K$	2.717 e ⁻ /DN
Temporal dark noise	
σ_d	26.33 e ⁻
$\sigma_{y.dark}$	9.70 DN
Signal-to-noise ratio	
SNR _{max}	102
	40.2 dB
	6.7 bit
$1/\text{SNR}_{max}$	0.98 %
Absolute sensitivity threshold	
$\mu_{p.min}$	34.7 p
$\mu_{p.min.area}$	0.10 p/ μ m ²
$\mu_{e.min}$	26.8 e ⁻
$\mu_{e.min.area}$	0.08 e ⁻ / μ m ²
Saturation capacity	
$\mu_{p.sat}$	13434 p
$\mu_{p.sat.area}$	39 p/ μ m ²
$\mu_{e.sat}$	10385 e ⁻
$\mu_{e.sat.area}$	30 e ⁻ / μ m ²
Dynamic range	
DR	387
	51.7 dB
	8.6 bit
Spatial nonuniformities	
DSNU ₁₂₈₈	8.35 e ⁻
	3.07 DN
PRNU ₁₂₈₈	2.56 %
Linearity error	
LE _{min}	-2.52%
LE _{max}	2.11%
Dark current	
$\mu_{c.mean}$	27329 \pm 246 e ⁻ /s
	10032.4 DN/s
$\mu_{c.var}$	26709 \pm 2429 e ⁻ /s
T_d	— °C